



Weekly Influenza Activity Report

MMWR Week 43 (10/20/19-10/26/19)

Date Completed: 11/1/19

Summary:

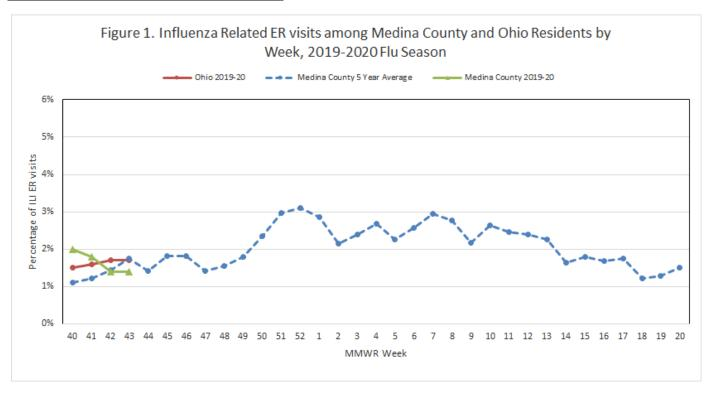
Public health surveillance data indicates levels of influenza like illness (ILI) are trending below the historical 5 year average for Medina County for ILI emergency department (ED) visits and trending the same as the historical 5 year average for Influenza hospitalizations. The percentage of ILI emergency department (ED) visits among Medina County residents are below the statewide levels (Figure 1). The geographic distribution of ILI ED visits has decreased with influenza activity found in less than half of the county's zip codes (Figure 2). There were 0 influenza-associated hospitalizations and 0 novel influenza infections reported to the Medina County Health Department during week 43. The incidence of influenza associated hospitalizations is the same as the 5 year average (Figure 3). The frequency of ILI associated hospitalizations is not applicable for this week while the highest frequency of ILI ED visits is among children less than 18 years of age (Figure 4). Over-the-counter medication sales for adults are trending downward and over-the-counter medication sales for children are trending downward.

Dashboard:

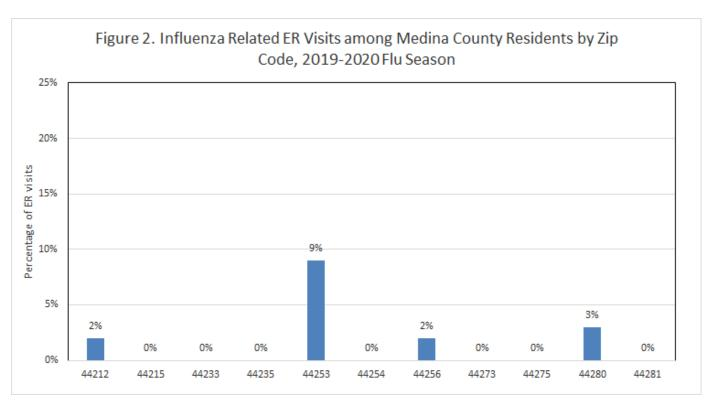
Indicator	Current Week	Previous Week	Trend (# of weeks)	Season to Date
Number of ILI ED visits ¹	20	19	1	93
Percentage of ILI ED visits ¹	1.4%	1.4%	1	-
Number of Influenza Hospitalizations ²	0	0	4	0
Number of Novel Influenza Infections ²	0	0	4	0
Number of Over-the-Counter ³ Medication Sales (Adult)*	1552	1579	1	6080
Number of Over-the-Counter ³ Medication Sales (Children)*	92	100	1	374
Number of Influenza Deaths	0	0	4	0
Number of Pneumonia Deaths	0	0	2	1

^{*}Over-the-counter (OTC) medication sales do not reflect all OTC medication sales within the county. Please see Figures 5 and 6 for specific medications that are being tracked and monitored. All numbers are preliminary and subject to change.*

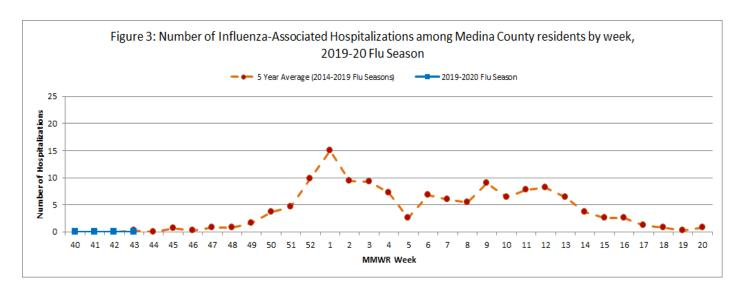
Percentage of ILI ED Visits by Week:



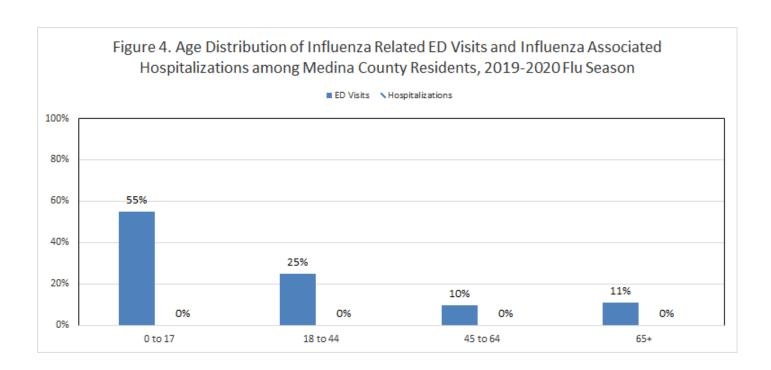
Geographic Distribution of Medina County ILI ED Visits:



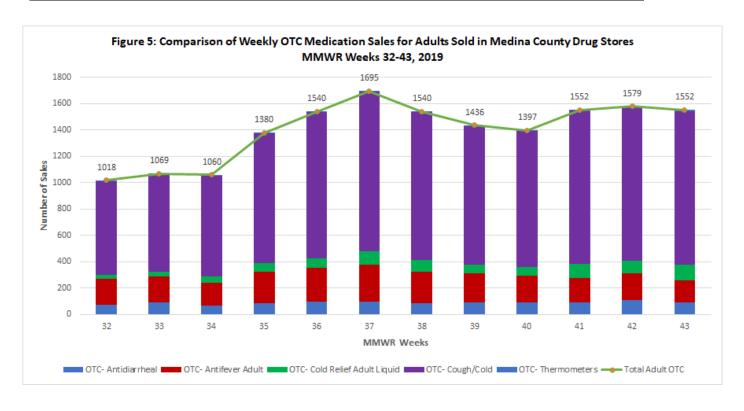
Incidence of Influenza-Associated Hospitalizations among Medina County Residents:



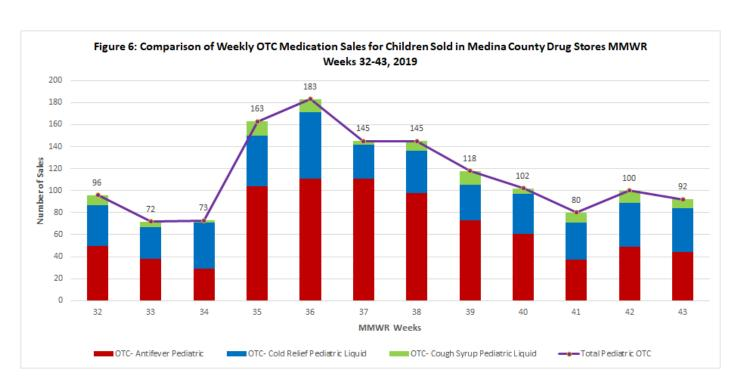
Age Distribution of Influenza ER Visits and Hospitalizations among Medina County Residents:



Number of OTC Medication Sales for Adults Sold in Medina County Drug Stores:



Number of OTC Medication Sales for Children Sold in Medina County Drug Stores:



State, Regional, and National Data:

Ohio Surveillance Data:

- **ODH lab** has reported **9 positive** influenza test from specimens sent from various submitters. 2019-2020 influenza season results: **(0) A/pdmH1N1; (7) A/H3N2; (2) Influenza B; (0) Negative** (through 10/20/2019).
- The National Respiratory and Enteric Virus Surveillance System (NREVSS) has reported 4,653 influenza tests performed at participating facilities. 2019-2020 influenza season positive results: (0) A/pdmH1N1, (0) A/H3N2, (4) Flu A Not Subtyped, and (6) Flu B (through 10/20/2019).
- 0 **pediatric influenza-associated mortalities** have been reported during the 2019-2020 season (through 10/20/2019).
- No **novel influenza A virus infections** have been reported during the 2019-2020 season (through 10/20/2019).
- Incidence of confirmed **influenza-associated hospitalizations** in 2019-2020 season = **60** (through 10/20/2019).

<u>HHS Regional Surveillance Data*:</u> During week 42 (October 13th – October 19th, 2019), the proportion of outpatient visits for ILI in Region 5 (Ohio is in Region 5) was 1.1%, which is **below** the regional baseline of 1.9 %. West Virginia, Ohio, Pennsylvania, Indiana, and Michigan reported Sporadic Activity; Kentucky reported Local Activity.

<u>National Surveillance Data*:</u> During week 42 (October 13th – October 19th, 2019), the majority of U.S. states reported Minimal influenza activity (LA reported High influenza activity). The proportion of outpatient visits for ILI was 1.7%, which is **below** the national baseline of 2.4%. One of 10 HHS regions reported ILI levels above their region-specific baseline level. Influenza A (H3N2) viruses and Influenza B/Victoria viruses have circulated at similar levels nationally this season. Influenza B/Victoria viruses have predominated in the south and southeast regions (regions 4 and 6) while influenza A (H3N2) viruses have predominated elsewhere.

^{*}National-level and regional-level data are reported one week later than Ohio state-level.





A Weekly Influenza Surveillance Report Prepared by the Influenza Division

Weekly Influenza Activity Estimates Reported by State and Territorial Epidemiologists*

Week Ending Oct 19, 2019 - Week 42



*This map indicates geographic spread and does not measure the severity of influenza activity.

Data Sources:

- **1. Emergency Department Visits (EpiCenter):** EpiCenter collects emergency department chief complaint data from hospitals and urgent care facilities across Medina County and classifies them into symptom and syndrome categories. Rates for chief complaints regarding fever + ILI and other symptoms commonly detected during the flu season are analyzed.
- 2. Influenza-Associated Hospitalizations (ODRS): Influenza-associated hospitalizations and novel influenza infections are reported by the Medina County Health Department and hospitals using the Ohio Disease Reporting System (ODRS). Hospitalizations can be used as an indicator of the severity of illness during a particular influenza season. This condition became reportable in January 2009.
- **3. National Retail Data Monitor (NRDM):** NRDM collects over-the-counter medication sales at drug stores located within Medina County. Medication sales are broken down by adult and pediatric.

Medina County Health Department

4800 Ledgewood Drive, Medina, Ohio 44256

330-723-9688, option 2

Services are partially supported by your local health levy. We are an equal opportunity provider.